CLASS 1 APPRENTICE TRAINING







LES PUBLICATIONS DU QUÉBEC

Québec 🔡

When analyzing an activity report, it is important to keep in mind the requirements for driving, working, and off-duty hours of a day.

Number of mandatory hours of rest per day:

Maximum number of driving hours per day:





When analyzing an activity report, it is important to keep in mind the requirements for driving, working, and off-duty hours of a day.

Number of mandatory hours of rest per day: 10

Maximum number of driving hours per day: 13





When analyzing an activity report, it is important to keep in mind the requirements for driving, working and off-duty hours of a day.

Maximum number of working hours per day: Maximum number of hours elapsed since the start of the shift:





When analyzing an activity report, it is important to keep in mind the requirements for driving, working and off-duty hours of a day.

Maximum number of working hours per day:

Maximum number of hours elapsed

since the start of the shift:

16



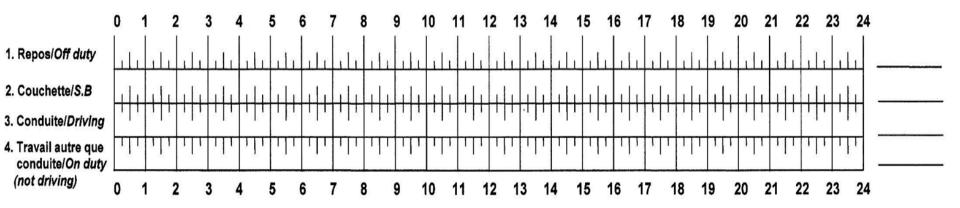


On line 1: The hours of

On line 2: The hours of

On line 3: The hours of

On line 4: The hours of





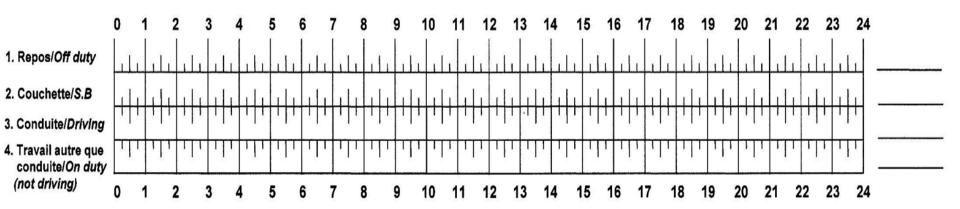


On line 1: The hours of Off duty

On line 2: The hours of Seat bunk

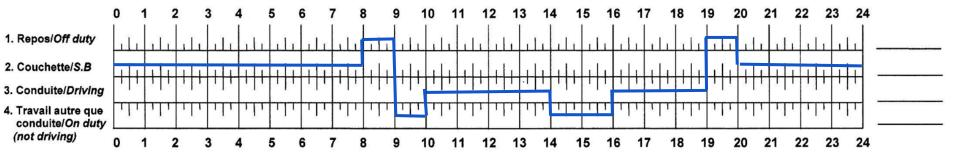
On line 3: The hours of Driving

On line 4: The hours of On duty (not driving)









Minimum daily Off duty hours required: Sheet:

Maximum daily driving hours: Sheet:

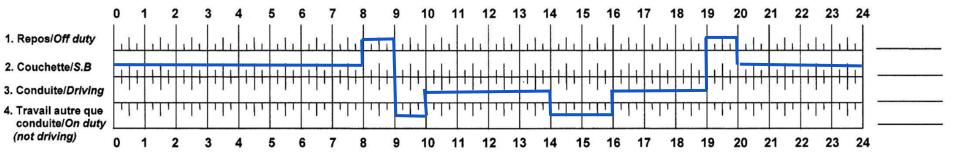
Maximum daily On duty (not drivint) hours: Sheet:

Maximum time elapsed since the start of the

shift: Sheet:







Minimum daily Off duty hours required: 10

Sheet: 2 Off duty + 12 Side Bed = 14

 \checkmark

Maximum daily driving hours:

Sheet: 7

13

Maximum daily On duty (not drivint) hours: 14

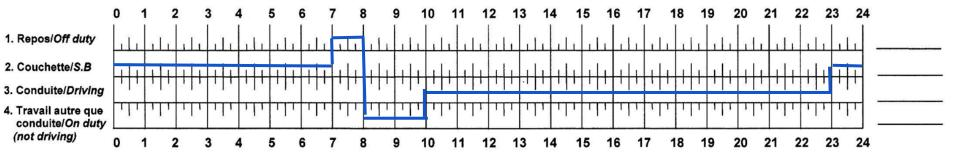
Sheet: 7 driving et 3 On Duty = 10

Maximum time elapsed since the start of the shift: 16 Hours

Sheet: 8 to 20 hours = 12







Minimum daily Off duty hours required: Sheet:

Maximum daily driving hours: Sheet:

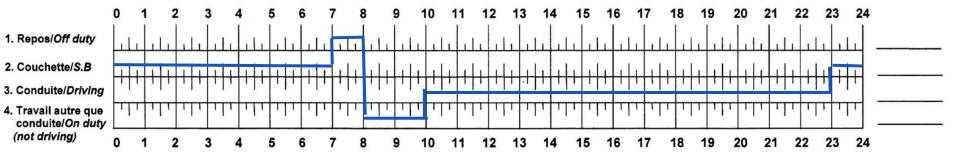
Maximum daily On duty hours: Sheet:

Maximum time elapsed since the start of the shift:

Sheet:







Minimum daily Off duty hours required: 10

Sheet: 1 rest + 8 Side Bed = 9



Maximum daily driving hours:

13 Sheet: 13



Maximum daily On duty hours: 14

Sheet: 13 driving and 2 on duty = 15



Maximum time elapsed since the start of the

shift: 16 Hours

Record: 7 to 23 hours = 16



Don't forget! You must add up the hours of rest and sleeper (lines 1 and 2) to determine the total number of hours of rest. Also, you must add up the driving and working hours (lines 3 and 4) to determine the total number of hours worked.





Number of mandatory hours of Off duty per day:

Maximum number of driving hours per day:

Maximum number of working hours per day:

Maximum number of hours elapsed since the start of the shift:





Number of mandatory hours of Off duty per day:

Maximum number of driving hours per day:

Maximum number of working hours per day:

14

Maximum number of hours elapsed



since the start of the shift:

